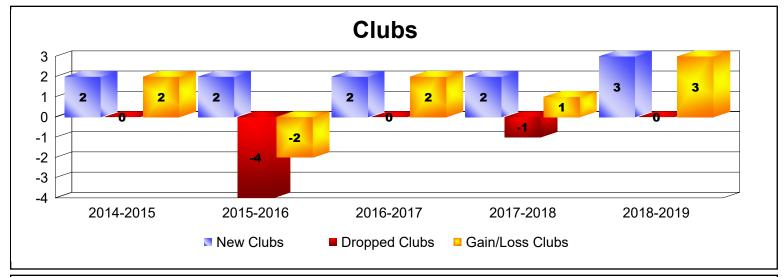
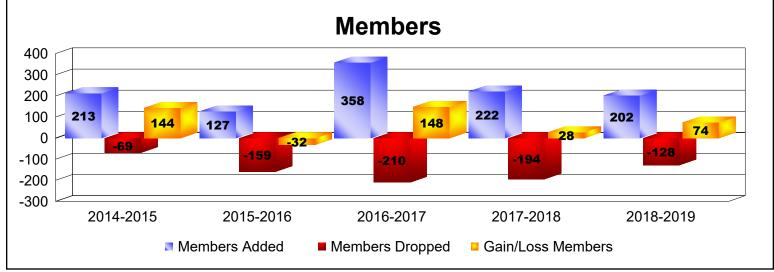
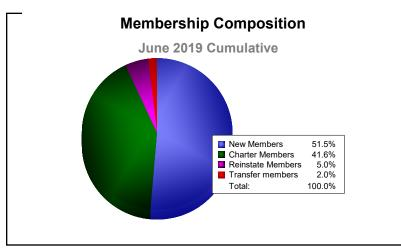
District R 2

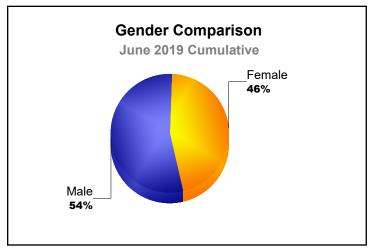
As of June 2019 Cumulative

Year	New Clubs	Dropped Clubs	Gain/ Loss Clubs	New Members	Charter Members	Reinstate Members	Transfer Members	Total Member Added	Total Members Dropped	Gain/ Loss Members
2014-2015	2	0	2	157	53	2	1	213	-69	144
2015-2016	2	-4	-2	79	44	1	3	127	-159	-32
2016-2017	2	0	2	228	91	38	1	358	-210	148
2017-2018	2	-1	1	161	55	5	1	222	-194	28
2018-2019	3	0	3	104	84	10	4	202	-128	74
Average	2	-1	1	146	65	11	2	224	-152	72









MBR0065 Page 1 of 1 10/23/2019 1:29:27PM